### **BRIEF CONTENTS**

## Examples and Applications Preface

PART I	The Linear Regression Model
Chapter 1	Econometrics
Chapter 2	The Linear Regression Model
Chapter 3	Least Squares
Chapter 4	The Least Squares Estimator
Chapter 5	Hypothesis Tests and Model Selection
Chapter 6	Functional Form and Structural Change
Chapter 7	Nonlinear, Semiparametric and Nonparametric Regression Models
Chapter 8	Endogeneity and Instrumental Variable Estimation
Part II	Generalized Regression Model and Equation Systems
Chapter 9	The Generalized Regression Model and Heteroscedasticity
Chapter 10	Systems of Equations
Chapter 11	Models for Panel Data
•	
Part III	Estimation Methodology
Chapter 12	Estimation Frameworks in Econometrics
Chapter 13	Minimum Distance Estimation and the Generalized Method of Moments
Chapter 14	Maximum Likelihood Estimation
Chapter 15	Simulation-Based Estimation and Inference
Chapter 16	Bayesian Estimation and Inference
Part IV	Cross Sections Bonel Date and Missessesses with
	Cross Sections, Panel Data and Microeconometrics
Chapter 17 Chapter 18	Discrete Choice Discrete Choices and Event Counts
Chapter 19	
Chapter 19	Limited Dependent Variables Truncation, Censoring and Sample Selection
PART V	Time Series and Macroeconometrics
Chapter 19	Serial Correlation
Chapter 21	Models with Lagged Variables
Chapter 22	Time-Series Models
Chapter 23	Nonstationary Data
•	
PARTVI	Appendices
Appendix A	Matrix Algebra
Appendix B	Probability and Distribution Theory
Appendix C	Estimation and Inference
Appendix D	Large-Sample Distribution Theory
Appendix E	Computation and Optimization
Appendix F	Data Sets Used in Applications
Appendix G	Statistical Tables

References

Combined Author and Subject Index



# Examples and Applications CONTENTS

#### **PART I The Linear Regression Model**

#### **CHAPTER 1 Econometrics**

- 1.1 Introduction
- 1.2 The Paradigm of Econometrics
- 1.3 The Practice of Econometrics
- 1.4 Econometric Modeling
- 1.5 Plan of the Book
- 1.6 Preliminaries
  - 1.6.1 Numerical Examples
  - 1.6.2 Software and Replication
  - 1.6.3 Notational Conventions

#### **CHAPTER 2 The Linear Regression Model**


- 2.1 Introduction
- 2.2 The Linear Regression Model
- 2.3 Assumptions of the Linear Regression Model
  - 2.3.1 Linearity of the Regression Model
  - 2.3.2 Full Rank
  - 2.3.3 Regression
  - 2.3.4 Spherical Disturbances
  - 2.3.5 Data Generating Process for the Regressors
  - 2.3.6 Normality
  - 2.3.7 Independence
- 2.4 Summary and Conclusions

#### **CHAPTER 3 Least Squares**

- 3.1 Introduction
- 3.2 Least Squares Regression
  - 3.2.1 The Least Squares Coefficient Vector
  - 3.2.2 Application: An Investment Equation
  - 3.2.3 Algebraic Aspects of the Least Squares Solution
  - 3.2.4 Projection
- 3.3 Partitioned Regression and Partial Regression
- 3.4 Partial Regression and Partial Correlation Coefficients
- 3.5 Goodness of Fit and the Analysis of Variance
  - 3.5.1 The Adjusted R-Squared and a Measure of Fit
  - 3.5.2 R-Squared and the Constant Term in the Model
  - 3.5.3 Comparing Models
- 3.6 Linearly Transformed Regression
- 3.7 Summary and Conclusions

#### **CHAPTER 4 The Least Squares Estimator**

- 4.1 Introduction
- 4.2 Motivating Least Squares
  - 4.2.1 The Population Orthogonality Conditions
  - 4.2.2 Minimum Mean Squared Error Predictor
  - 4.2.3 Minimum Variance Linear Unbiased Estimation
- 4.3 Finite Sample Properties of Least Squares
  - 4.3.1 Unbiased Estimation
  - 4.3.2 Bias Caused by Omission of Relevant Variables



- 4.3.3 Inclusion of Irrelevant Variables
- 4.3.4 The Variance of the Least Squares Estimator
- 4.3.5 The Gauss-Markov Theorem
- 4.3.6 The Implications of Stochastic Regressors
- 4.3.7 Estimating the Variance of the Least Squares Estimator
- 4.3.8 The Normality Assumption

#### 4.4 Large Sample Properties of the Least Squares Estimator

- 4.4.1 Consistency of the Least Squares Estimator of B
- 4.4.2 Asymptotic Normality of the Least Squares Estimator
- 4.4.3 Consistency of st and the Estimator of Asy. Var[b]
- 4.4.4 Asymptotic Distribution of a Function of b: The Delta Method
- 4.4.5 Asymptotic Efficiency
- 4.4.6 Maximum Likelihood Estimation

#### 4.5 Interval Estimation

- 4.5.1 Forming A Confidence Interval for a Coefficient
- 4.5.2 Confidence Intervals Based on Large Samples
- 4.5.3 Confidence Interval for a Linear Combination of Coefficients: The Oaxaca Decomposition

#### 4.6 Prediction and Forecasting

- 4.6.1 Prediction Intervals
- 4.6.2 Predicting y When the Regression Model Describes Log y
- 4.6.3 Prediction Interval for y When the Regression Model Describes Log y
- 4.6.4 Forecasting

#### 4.7 Data Problems

- 4.7.1 Multicollinearity
- 4.7.2 Pretest Estimation
- 4.7.3 Principal Components
- 4.7.4 Missing Values and Data Imputation
- 4.7.5 Measurement Error
- 4.7.6 Outliers and Influential Observations
- 4.8 Summary and Conclusions

#### **CHAPTER 5 Hypothesis Tests and Model Selection**

- 5.1 Introduction
- 5.2 Hypothesis Testing Methodology
  - 5.2.1 Restrictions and Hypotheses
  - 5.2.2 Nested Models
  - 5.2.3 Testing Procedures Neyman-Pearson Methodology
  - 5.2.4 Size, Power and Consistency of a Test
  - 5.2.5 A Methodological Dilemma: Bayesian vs. Classical Testing
- 5.3 Two Approaches to Testing Hypotheses
- 5.4 Wald Tests Based on the Distance Measure
  - 5.4.1 Testing a Hypothesis about a Coefficient
  - 5.4,2 The F Statistic and the Least Squares Discrepancy
- 5.5 Testing Restrictions Using the Fit of the Regression
  - 5.5.1 The Restricted Least Squares Estimator
  - 5.5,2 The Loss of Fit from Restricted Least Squares
  - 5.5.3 Testing the Significance of the Regression
  - 5.5.4 Solving Out the Restrictions and a Caution about Using R<sup>2</sup>
- 5.6 Nonnormal Disturbances and Large Sample Tests
- 5.7 Testing Nonlinear Restrictions
- 5.8 Choosing Between Nonnested Models
  - 5.8.1 Testing Nonnested Hypotheses
  - 5.8.2 An Encompassing Model
  - 5.8.3 Comprehensive Approach The J Test
- 5.9 A Specification Test

#### 5.10 Model Building A General to Simple Strategy

- 5.10.1 Model Selection Criteria
- 5.10.2 Model Selection
- 5.10.3 Classical Model Selection
- 5.10.4 Bayesian Model Selection
- 5.11 Summary and Conclusions

#### **CHAPTER 6 Functional Form and Structural Change**

- 6.1 Introduction
- 6.2 Using Binary Variables
  - 6.2.1 Binary Variables in Regression
  - 6.2.2 Several Categories
  - 6.2.3 Several Groupings
  - 6.2.4 Threshold Effects and Categorical Variables
  - 6.2.5 Treatment Effects and Difference in Differences Regression
- 6.3 Nonlinearity in the Variables
  - 6.3.1 Piecewise Linear Regression
  - 6.3.2 Functional Forms
  - 6.3.3 Interaction Effects
  - 6.3.4 Identifying Nonlinearity
  - 6.3.5 Intrinsically Linear and Models
- 6.4 Modeling and Testing for a Structural Break
  - 6.4.1 Different Parameter Vectors
  - 6.4.2 Insufficient Observations
  - 6.4.3 Change in a Subset of Coefficients
  - 6.4.4 Tests of Structural Break with Unequal Variances
  - 6.4.5 Predictive Test of Model Stability
- 6.5 Summary and Conclusions 128

#### CHAPTER 7 Nonlinear, Semiparametric and Nonparametric Regression Models

- 7.1 Introduction
- 7.2 Nonlinear Regression Models
  - 7.2.1 Assumptions of the Nonlinear Regression Model
  - 7.2.2 The Nonlinear Least Squares Estimator
  - 7.2.3 Large Sample Properties of the Nonlinear Least Squares Estimator
  - 7.2.4 Hypothesis Testing and Parametric Restrictions
  - 7.2.5 Applications
  - 7.2.6 Computing the Nonlinear Least Squares Estimator
- 7.3 Median and Quantile Regression
  - 7.3.1 Least Absolute Deviations Estimation
  - 7.3.2 Quantile Regression Models
- 7.4 Partially Linear Regression
- 7.5 Nonparametric Regression
- 7.6 Summary and Conclusions

#### **CHAPTER 8 Endogeneity and Instrumental Variable Estimation**

- 8.1 Introduction
- 8.2 Assumptions of the Extended Model
- 8.3 Estimation
  - 8.3.1 Least Squares
  - 8.3.2 The Instrumental Variables Estimator
  - 8.3.3 Motivating the Instrumental Variables Estimator
  - 8.3.4 Two Stage Least Squares
- 8.4 Two Specification Tests
  - 8.4.1 The Hausman and Wu Specification Tests



#### 8.4.2 A Test for Overidentification

- 8.5 Measurement Error
  - 8.5.1 Least Squares Attenuation
  - 8.5.2 Instrumental Variables Estimation
  - 8.5.3 Proxy Variables
- 8.6 Nonlinear Instrumental Variables Estimation
- 8.7 Weak Instruments
- 8.8 Natural Experiments and the Search for Causal Effects
- 8.9 Summary and Conclusions


#### Part II Generalized Regression Model and Equation Systems

#### CHAPTER 9 The Generalized Regression Model and Heteroscedasticity

- 9.1 Introduction
- 9.2 Inefficient Estimation by Least Squares and Instrumental Variables
  - 9,2.1 Finite-Sample Properties of Ordinary Least Squares
  - 9.2.2 Asymptotic Properties of Least Squares
  - 9.2.3 Robust Estimation of Asymptotic Covariance Matrices
  - 9.2.4 Instrumental Variable Estimation
- 9.3 Efficient Estimation by Generalized Least Squares
  - 9.3.1 Generalized Least Squares (GLS)
  - 9.3.2 Feasible Generalized Least Squares (FGLS)
- 9.4 Heteroscedasticity and Weighted Least Squares
  - 9.4.1 Ordinary Least Squares Estimation
  - 9.4.2 Inefficiency of Ordinary Least squares
  - 9.4.3 The Estimated Covariance Matrix of b
  - 9.4.4 Estimating the Appropriate Covariance Matrix for Ordinary Least Squares
- 9.5 Testing for Heteroscedasticity
  - 9.5.1 White's General Test
  - 9.5.2 The Breusch-Pagan/Godfrey LM Test 166
- 9.6 Weighted Least Squares
  - 9.6.1 Weighted Least Squares with Known  $\Omega$
  - 9.6.2 Estimation When \(\Omega\) Contains Unknown Parameters
- 9.7 Applications
  - 9.7.1 Multiplicative Heteroscedasticity
  - 9.7.2 Groupwise Heteroscedasticity
- 9.8 Summary and Conclusions

#### **CHAPTER 10 Systems of Equations**

- 10.1 Introduction
- 10.2 The Seemingly Unrelated Regressions Model
  - 10.2.1 Generalized Least Squares
  - 10.2.2 Seemingly Unrelated Regressions with Identical Regressors
  - 10.2.3 Feasible Generalized Least Squares
  - 10.2.4 Testing Hypotheses
  - 10.2.5 A Specification Test for the SUR Model
  - 10.2.6 The Pooled Model
- 10.3 Seemingly Unrelated Generalized Regression Models
- 10.4 Nonlinear Systems of Equations
- 10.5 Systems of Demand Equations: Singular Systems
  - 10.5.1 Cobb Douglas Cost Function (Example 6.3 Continued)
  - 10.5.2 Flexible Functional Forms: The Translog Cost Function
- 10.6 Simultaneous Equations Models
  - 10.6.1 Systems of Equations
  - 10.6.2 A General Notation for Linear Simultaneous Equations Models
  - 10.6.3 The Problem of Identification





10.6.4 Single Equation Estimation and Inference

10.6.5 System Methods of Estimation

10.6.6 Testing in the Presence of Weak Instruments 377

10.7 Summary and Conclusions 394

#### **CHAPTER 11 Models for Panel Data**

- 11.1 Introduction
- 11.2 Panel Data Models
  - 11.2.1 General Modeling Framework for Analyzing Panel Data
  - 11.2.2 Model Structures
  - 11.2.3 Extensions
  - 11.2.4 Balanced and Unbalanced Panels
  - 11.2.5 Well Behaved Panel Data
- 11.3 The Pooled Regression Model
  - 11.3.1 Least Squares Estimation of The Pooled Model
  - 11.3.2 Robust Covariance Matrix Estimation
  - 11.3.3 Clustering and Stratification
  - 11.3.4 Robust Estimation Using Group Means
  - 11.3.5 Estimation With First Differences
  - 11.3.6 The Within- and Between-Groups Estimators
- 11.4 The Fixed Effects Model
  - 11.4.1 Least Squares Estimation
  - 11.4.2 Small T Asymptotics
  - 11.4.3 Testing the Significance of the Group Effects
  - 11.4.4 Fixed Time and Group Effects
  - 11.4.5 Time Invariant Variables and Fixed Effects Vector Decomposition
- 11.5 Random Effects
  - 11.5.1 Least Squares Estimation
  - 11.5.2 Generalized Least Squares
  - 11.5.3 Feasible Generalized Least Squares When  $\Sigma$  Is Unknown
  - 11.5.4 Testing for Random Effects
  - 11.5.5 Hausman's Specification Test for the Random Effects Model
  - 11.5.6 Extending the Unobserved Effects Model: Mundlak's Approach
  - 11.5.7 The Random and Fixed Effects Models: Chamberlain's Approach
- 11.6 Nonspherical Disturbances and Robust Covariance Estimation
  - 11.6.1 Robust Estimation of the Fixed Effects Model
  - 11.6.2 Heteroscedasticity in the Random Effects Model
  - 11.6.3 Autocorrelation in Panel Data Models
  - 11.6.4 Cluster (and Panel) Robust Covariance Matrices for Fixed and Random Effects Estimators
- 11.7 Spatial Autocorrelation
- 11.8 Endogeneity
  - 11.8.1 Hausman and Taylor's Instrumental Variables Estimator
  - 11.8.2 Consistent Estimation of Dynamic Panel Data Models: Anderson and Hsiao's IV Estimator
  - 11.8.3 Efficient Estimation of Dynamic Panel Data Models: The Arellano/Bond Estimators
  - 11.8.4 Nonstationary Data and Panel Data Models
- 11.9 Nonlinear Regression with Panel Data
  - 11.9.1 A Robust Covariance Matrix for Nonlinear Least Squares
  - 11.9.2 Fixed Effects
  - 11.9.3 Random Effects
- 11.10 Systems of Equations
- 11.11 Parameter Heterogeneity
  - 11.11.1 The Random Coefficients Model
  - 11.11.2 A Hierarchical Linear Model

## 11.11.3 Parameter Heterogeneity and Dynamic Panel Data Models 11.12 Summary and Conclusions

#### III Estimation Methodology

#### **CHAPTER 12 Estimation Frameworks in Econometrics**

- 12.1 Introduction
- 12.2 Parametric Estimation and Inference
  - 12.2.1 Classical Likelihood-Based Estimation
  - 12.2.2 Modeling Joint Distributions with Copula Functions
- 12.3 Semiparametric Estimation
  - 12.3.1 GMM Estimation in Econometrics
  - 12.3.2 Maximum Empirical Likelihood Estimation
  - 12.3.3 Least Absolute Deviations Estimation and Quantile Regression
  - 12.3.4 Kernel Density Methods
  - 12.3.5 Comparing Parametric and Semiparametric Analyses
- 12.4 Nonparametric Estimation
  - 12.4.1 Kernel Density Estimation
- 12.5 Properties of Estimators
  - 12.5,1 Statistical Properties of Estimators
  - 12.5.2 Extremum Estimators
  - 12.5.3 Assumptions for Asymptotic Properties of Extremum Estimators
  - 12.5.4 Asymptotic Properties of Estimators
  - 12.5.5 Testing Hypotheses
- 12.6 Summary and Conclusions

#### CHAPTER 13 Minimum Distance Estimation and the Generalized Method of Moments

- 13.1 Introduction
- 13,2 Consistent Estimation: The Method of Moments
  - 13.2.1 Random Sampling and Estimating the Parameters of Distributions
  - 13.2.2 Asymptotic Properties of the Method of Moments Estimator
  - 13.2.3 Summary The Method of Moments
- 13.3 Minimum-Distance Estimation
- 13.4 The Generalized Method of Moments (GMM) Estimator
  - 13.4.1 Estimation Based on Orthogonality Conditions
  - 13.4.2 Generalizing the Method of Moments
  - 13.4.3 Properties of the GMM Estimator
- 13.5 Testing Hypotheses in the GMM Framework
  - 13.5.1 Testing the Validity of the Moment Restrictions
  - 13.5.2 GMM Counterparts to the WALD, LM, and LR Tests
- 13.6 GMM Estimation of Econometric Models
  - 13.6.1 Single-Equation Linear Models
  - 13.6.2 Single-Equation Nonlinear Models
  - 13.6.3 Seemingly Unrelated Regression Models
  - 13.6.4 Simultaneous Equations Models with Heteroscedasticity
  - 13.6.5 GMM Estimation of Dynamic Panel Data Models
- 13.7 Summary and Conclusions

#### **CHAPTER 14 Maximum Likelihood Estimation**

- 14.1 Introduction
- 14.2 The Likelihood Function and Identification of the Parameters
- 14.3 Efficient Estimation: The Principle of Maximum Likelihood
- 14.4 Properties of Maximum Likelihood Estimators
  - 14.4.1 Regularity Conditions
  - 14.4.2 Properties of Regular Densities
  - 14.4.3 The Likelihood Equation



14.4.4 The Information Matrix Equality

14.4.5 Asymptotic Properties of the Maximum Likelihood Estimator

14.4.5.a Consistency

14.4.5.b Asymptotic Normality

14.4.5.c Asymptotic Efficiency

14.4.5.d Invariance

14.4.5.e Conclusion

14.4.6 Estimating the Asymptotic Variance of the Maximum Likelihood Estimator

14.5 Conditional Likelihoods, Econometric Models, and the GMM Estimator

14.6 Hypothesis and Specification Tests and Fit Measures

14.6.1 The Likelihood Ratio Test

14.6.2 The Wald Test

14.6.3 The Lagrange Multiplier Test

14.6.4 An Application of the Likelihood-Based Test Procedures

14.6.5 Comparing Models and Computing Model Fit

14.6.6 Yuong's Test and the Kullback Leibler Information Criterion

14.7 Two-Step Maximum Likelihood Estimation

14.8 Pseudo-Maximum Likelihood Estimation and Robust Asymptotic Covariance Matrices

14.8.1 Maximum Likelihood and GMM Estimation

14.8.2 Maximum Likelihood and M Estimation

14.8.3 Sandwich Estimators

14.8.4 Cluster Estimators

14.9 Applications of Maximum Likelihood Estimation

14.9.1 The Normal Linear Regression Model

14.9.2 The Generalized Regression Model

14.9.2.a Multiplicative Heteroscedasticity

14.9.2.b Autocorrelation

14.9.3 Seemingly Unrelated Regression Models

14.9.3.a The Pooled Model

14.9.3.b The Sur Model

14.9.3.c Exclusion Restrictions

14.9.4 Simultaneous Equations Models

14.9.5 Maximum Likelihood Estimation of Nonlinear Regression Models

14.9.6 Panel Data Applications

14.9.6.a ML Estimation of the Linear Random Effects Model

14.9.6.b Nested Random Effects

16.9.6.c Random Effects in Nonlinear Models: MLE Using Quadrature

16.9.6.d Fixed Effects in Nonlinear Models: Full MLE

14.10 Latent Class and Finite Mixture Models

14.10.1 A Finite Mixture Model

14.10.2 Measured and Unmeasured Heterogeneity

14.10.3 Predicting Class Membership

14,10.4 A Conditional Latent Class Model

14.10.5 Determining the Number of Classes

14.10.6 A Panel Data Application

14.11 Summary and Conclusions

#### **CHAPTER 15 Simulation-Based Estimation and Inference**

15.1 Introduction

15.2 Random Number Generation

15.2.1 Generating Pseudo-Random Numbers


15.2.2 Sampling from a Standard Uniform Population

15.2.3 Sampling from Continuous Distributions

15.2.4 Sampling from a Multivariate Normal Population

15.2.5 Sampling from Discrete Populations

15.3 Simulation Based Inference, The Method of Krinsky and Robb







15.4 Bootstrapping Standard Errors and Confidence Intervals

15.5 Monte Carlo Studies

15.5.1 A Monte Carlo Study: Behavior of a Test Statistic

15.5.2 A Monte Carlo Study: The Incidental Parameters Problem

15.6 Simulation-Based Estimation

15.6.1 Random Effects in a Nonlinear Mode

15.6.2 Monte Carlo Integration

15.6.2.a Halton Sequences and Random Draws for

Simulation-Based Integration

15.6.6.b Computing Multivariate Normal Probabilities

Using the GHK Simulator

15.6.3 Simulation Based Estimation of Random Effects Models

15.7 A Random Parameters Linear Regression Model

15.7.1 Maximum Simulated Likelihood Estimation of Random Parameters Models 590

15.7.2 The Method of Simulated Moments 595

15.8 Hierarchical Linear Models

15.9 Nonlinear Random Parameter Models

15.10 Individual Parameter Estimates

15.11 Mixed Models and Latent Class Models

15.12 Summary and Conclusions

#### **CHAPTER 16 Bayesian Estimation and Inference**

16.1 Introduction

Bayess

16.2 Bayes Theorem and the Posterior Density

16.3 Bayesian Analysis of the Classical Regression Model

16.3.1 Analysis with A Noninformative Prior

16.3.2 Estimation with an Informative Prior Density

16.4 Bayesian Inference

16.4.1 Point Estimation

16.4.2 Interval Estimation

16.4.3 Hypothesis Testing

16.4.4 Large Sample Results

16.5 Posterior Distributions and the Gibbs Sampler

16.6 Application: Binomial Probit Model

16.7 Panel Data Application: Individual Effects Models

16.8 Hierarchical Bayes Estimation of A Random Parameters Model

16.9 Summary and Conclusions

#### IV Cross Sections, Panel Data and Microeconometrics

#### **CHAPTER 17 Discrete Choice**

17.1 Introduction

17.2 Models for Binary Outcomes

17.2.1 Random Utility Models for Individual Choice

17.2.2 A Latent Regression Model

17.2.3 Functional Form and Regression

17.3 Estimation and Inference in Binary Choice Models

17.3.1 Robust Covariance Matrix Estimation

17.3.2 Marginal Effects and Average Partial Effects

17.3.2.a Average Partial Effects

17.3.2.b Interaction Effects

17.3.3 Goodness of Fit

17.3.4 Hypothesis Tests

17.3.5 Endogenous Right-Hand-Side Variables in Binary Choice Models

17.3.6 Endogenous Choice-Based Sampling

17.3.7 Specification Analysis





17.3.7.a Omitted Variables

17.3.7.b Heteroscedasticity

#### 17.4 Binary Choice Models for Panel Data

17.4.1 The Pooled Estimator

17.4.2 Random Effects Models

17.4.3 Fixed Effects Models

17.4.4 A Conditional Fixed Effects Estimator

17.4.5 Mundlak's Approach, Variable Addition and Bias Reduction

17.4.6 Dynamic Binary Choice Models

17.4.7 A Semiparametric Model for Individual Heterogeneity

17.4.8 Modeling Parameter Heterogeneity

17.4.9 Nonresponse, Attritioni and Inverse Probability Weighting

#### 17.5 Bivariate and Multivariate Probit Models

17.5.1 Maximum Likelihood Estimation

17.5.2 Testing for Zero Correlation 820

17.5.3 Partial Effects

17.5.4 A Panel Data Model for Bivariate Binary Response

17.5.5 Endogenous Binary Variable in a Recursive Bivariate Probit Model

17.5.6 Endogenous Sampling in a Binary Choice Model

17.5.7 A Multivariate Probit Model

17.6 Summary and Conclusions

#### **CHAPTER 18 Discrete Choices and Event Counts**

18.1 Introduction

18.2 Models for Unordered Multiple Choices

18.2.1 Random Utility Basis of the Multinomial Logit Model

18.2.2 The Multinomial Logit Model

18.2.3 The Conditional Logit Model

18.2.4 The Independence from Irrelevant Alternatives Assumption

18.2.5 Nested Logit Models

18.2.6 The Multinomial Probit Model

18.2.7 The Mixed Logit Model

18.2.8 A Generalized Mixed Logit Model

18.2.9 Application: Conditional Logit Model for Travel Mode Choice

18.2.10 Estimating Willingness to Pay

18.2.11 Panel Data and Stated Choice Experiments

18.2.12 Aggregate arket Share Data - Tihe BLP Random Parameters Model

#### 18.3 Random Utility Models for Ordered Choices

18.3.1 The Ordered Probit Model

18.3.2 A ASpecification Test for the Ordered Choice Model

18.3.3 Bivariate Ordered Probit Models

18.3.4 Panel Data Applications

18.3.4.a Ordered Probit Models with Fixed Effects

18.3.4.b Ordered Probit Models with Random Effects

18.3.5 Extensions of the Ordered Probit Model

18.3.5.a Threshold Models Generalized Ordered Choice Models
18.3.5.b Thresholds and Heterogeneity Anchoring Vignettes

#### 18.4 Models for Counts of Events

18.4.1 The Poisson Regression Model

18.4.2 Measuring Goodness of FIT

18.4.3 Testing for Overdispersion

18.4.4 Heterogeneity and the Negative Binomial Regression Model


18.4.5 Functional Forms for Count Data Models

18.4.6 Truncation and Censoring in Models for Counts

18.4.7 Panel Data Models 915

18.4.7.a Robust Covariance Matrices for Pooled Estimators







## 18.4.7.b Fixed Effects

18.4.7.c Random Effects


18.4.8 Two Part Models: Zero Inflation and Hurdle Models

18.4.9 Endogenous Variables and Endogenous Participation

18.5 Summary and Conclusions

#### CHAPTER 19 Limited Dependent Variables - Truncation, Censoring and Sample Selection

- 19.1 Introduction
- 19.2 Truncation
  - 19.2.1 Truncated Distributions
  - 19.2.2 Moments of Truncated Distributions
  - 19.2.3 The Truncated Regression Model
  - 19.2.4 The Stochastic Frontier Model
- 19.3 Censored Data
  - 19.3.1 The Censored Normal Distribution
  - 19.3.2 The Censored Regression (Tobit) Model
  - 19.3.3 Estimation
  - 19.3.4 Two Part Models and Corner Solutions
  - 19.3.5 Some Issues in Specification
    - 19,3,5.a Heteroscedasticity
    - 19.3.5.b Nonnormality
  - 19.3.6 Panel Data Applications
- 19.4 Models for Duration
  - 19.4.1 Models for Duration Data
  - 19.4.2 Duration Data
  - 19.4.3 A Regression-Like Approach: Parametric Models of Duration
    - 19,4,3.a Theoretical Background
    - 19.4.3.b Models of the Hazard Function
    - 19.4.3.c Maximum Likelihood Estimation
    - 19.4.3.d Exogenous Variables
    - 19.4.3.e Heterogeneity
  - 19.4.4 Nonparametric and Semiparametric Approaches
- 19.5 Incidental Truncation and Sample Selection
  - 19.5.1 Incidental Truncation in a Bivariate Distribution
  - 19.5.2 Regression in A Model of Selection
  - 19,5.3 Two Step and Maximum Likelihood Estimation
  - 19.5.4 Sample Selection in Nonlinear Models
  - 19.5.5 Panel Data Applications of Sample Selection Models
    - 19.5.5.a Common Effects in Sample Selection Models
      - 19.5.5.b Attrition
- 19.6 Evaluating Treatment Effects
  - 19.6.1 Regression Analysis of Treatment Effects
    - 19.6.1.a The Normality Assumption
    - 19.6.1.b Estimating the Effect of Treatment on the Treated
  - 19.6.2 Propensity Score Matching
  - 19.6.3 Regression Discontinuity
- 19.7 Summary and Conclusions






#### **PART V Time Series and Macroeconometrics**

#### **CHAPTER 19 Serial Correlation**

- 20.1 Introduction
- 20.2 The Analysis of Time-Series Data
- 20.3 Disturbance Processes
  - 20.3.1 Characteristics of Disturbance Processes
  - 20.3.2 AR(1) Disturbances
- 20.4 Some Asymptotic Results for Analyzing Time-Series Data
  - 20.4.1 Convergence of Moments. The Ergodic Theorem
  - 20.4.2 Convergence to Normality—A Central Limit Theorem
- 20.5 Least Squares Estimation
  - 20.5.1 Asymptotic Properties of Least Squares
  - 20.5.2 Estimating the Variance of the Least Squares Estimator
- 20.6 GMM Estimation
- 20.7 Testing for Autocorrelation
  - 20.7.1 Lagrange Multiplier Test
  - 20.7.2 Box and Pierce's Test and Ljung's Refinement
  - 20.7.3 The Durbin-Watson Test
  - 20.7.4 Testing in the Presence of a Lagged Dependent Variable
  - 20.7.5 Summary of Testing Procedures
- 20.8 Efficient EstimationWhen  $\Omega$  Is Known
- 20.9 Estimation When  $\Omega$  Is Unknown
  - 20.9.1 AR(1) Disturbances
  - 20.9.2 Application: Estimation of a Model with Autocorrelation
  - 20.9.3 Estimation with a Lagged Dependent Variable
- 20.10 Autocorrelation in Panel Data
- 20.11 Common Factors
- 20.12 Forecasting in the Presence of Autocorrelation
- 20.13 Autoregressive Conditional Heteroscedasticity
  - 20.13.1 The ARCH(1) Model
  - 20.13.2 ARCH (q), ARCH-in-Mean, and Generalized ARCH Models
  - 20.13.3 Maximum Likelihood Estimation of the Garch Model
  - 20.13.4 Testing for Garch Effects
  - 20.13.5 Pseudo-Maximum Likelihood Estimation
- 20.14 Summary and Conclusions

#### **CHAPTER 21 Models with Lagged Variables**

- 21.1 Introduction
- 21.2 Dynamic Regression Models
  - 21.2.1 Lagged Effects in A Dynamic Model
  - 21.2.2 The Lag and Difference Operators
  - 21.2.3 Specification Search for the Lag Length
- 21.3 Simple Distributed Lag Models
- 21.4 Autoregressive Distributed Lag Models
  - 21.4.1 Estimation of the Ardl Model
  - 21.4.2 Computation of the Lag Weights in the ARDL Model
  - 21.4.3 Stability of A Dynamic Equation
  - 21.4.4 Forecasting
- 21.5 Methodological Issues in the Analysis of Dynamic Models
  - 21.5.1 An Error Correction Model
  - 21.5.2 Autocorrelation
  - 21.5.3 Specification Analysis
- 21.6 Vector Autoregressions
  - 21.6.1 Model Forms
  - 21.6.2 Estimation





- 21.6.3 Testing Procedures
- 21.6.4 Exogeneity
- 21.6.5 Testing for Granger Causality
- 21.6.6 Impulse Response Functions
- 21.6.7 Structural VARs
- 21.6.8 Application: Policy Analysis with a VAR
  - 21.6.8a A VAR Model for the Macroeconomic Variables
  - 21.6.8b The Sacrifice Ratio
  - 21.6.8c Identification and Estimation of a Structural VAR Model
  - 21.6.8d Inference
  - 21.6.8e Empirical Results
- 21.6.9 VARs In Microeconomics
- 21.7 Summary and Conclusions

#### **CHAPTER 22 Time-Series Models**

- 22.1 Introduction
- 22.2 Stationary Stochastic Processes
  - 22.2.1 Autoregressive Moving-Average Processes
  - 22.2.2 Stationarity and Invertibility
  - 22.2.3 Autocorrelations of a Stationary Stochastic Process
  - 22.2.4 Partial Autocorrelations of a Stationary Stochastic Process
  - 22.2.5 Modeling Univariate Time Series
  - 22.2.6 Estimation of the Parameters of a Univariate Time Series
- 22.3 Summary and Conclusions

#### **CHAPTER 23 Nonstationary Data**

- 23.1 Introduction
- 23.2 Nonstationary Processes and Unit Roots
  - 23.2.1 Integrated Processes and Differencing
  - 23,2,2 Random Walks, Trends, and Spurious Regressions
  - 23.2.3 Tests for Unit Roots in Economic Data
  - 23.2.4 The Dickey-Fuller Tests
  - 23.2.5 The KPSS Test of Stationarity
- 23.3 Cointegration
  - 23.3.1 Common Trends
  - 23.3.2 Error Correction and VAR Representations
  - 23.3.3 Testing for Cointegration
  - 23.3.4 Estimating Cointegration Relationships
  - 23.3.5 Application: German Money Demand
    - 23.3.5.a Cointegration Analysis and a Long-Run Theoretical Model
  - 23.3.5.b Testing for Model Instability
- 23.4 Nonstationary Panel Data 23.5 Summary and Conclusions



#### **PARTVI Appendices**

#### APPENDIX A Matrix Algebra

- A.1 Terminology
- A.2 Algebraic Manipulation of Matrices
  - A.2.1 Equality of Matrices
  - A.2.2 Transposition
  - A.2.3 Matrix Addition
  - A.2.4 Vector Multiplication
  - A.2.5 A Notation for Rows and Columns of a Matrix
  - A.2.6 Matrix Multiplication and Scalar Multiplication
  - A.2.7 Sums of Values
  - A.2.8 A Useful Idempotent Matrix

#### A.3 Geometry of Matrices

- A.3.1 Vector Spaces
- A.3.2 Linear Combinations of Vectors and Basis Vectors
- A.3.3 Linear Dependence
- A.3.4 Subspaces
- A.3.5 Rank of a Matrix
- A.3.6 Determinant of a Matrix
- A.3.7 A Least Squares Problem

#### A.4 Solution of a System of Linear Equations

- A.4.1 Systems of Linear Equations
- A.4.2 Inverse Matrices
- A.4.3 Nonhomogeneous Systems of Equations
- A.4.4 Solving the Least Squares Problem

#### A.5 Partitioned Matrices

- A.5.1 Addition and Multiplication of Partitioned Matrices
- A.5.2 Determinants of Partitioned Matrices
- A.5.3 Inverses of Partitioned Matrices
- A.5.4 Deviations from Means
- A.5.5 Kronecker Products

#### A.6 Characteristic Roots and Vectors

- A.6.1 The Characteristic Equation
- A.6.2 Characteristic Vectors
- A.6.3 General Results for Characteristic Roots and Vectors
- A.6.4 Diagonalization and Spectral Decomposition of a Matrix
- A.6.5 Rank of a Matrix
- A.6.6 Condition Number of a Matrix
- A.6.7 Trace of a Matrix
- A.6.8 Determinant of a Matrix
- A.6.9 Powers of a Matrix
- A.6.10 Idempotent Matrices
- A.6.11 Factoring a Matrix
- A.6.12 The Generalized Inverse of a Matrix

#### A.7 Quadratic Forms and Definite Matrices

- A.7.1 Nonnegative Definite Matrices
- A.7.2 Idempotent Quadratic Forms
- A.7.3 Comparing Matrices

#### A.8 Calculus and Matrix Algebra

- A.8.1 Differentiation and the Taylor Series
- A.8.2 Optimization
- A.8.3 Constrained Optimization
- A.8.4 Transformations



#### APPENDIX B Probability and Distribution Theory

- **B.1 Introduction**
- **B.2 Random Variables** 
  - **B.2.1 Probability Distributions**
  - **B.2.2 Cumulative Distribution Function**
- **B.3 Expectations of a Random Variable**
- **B.4 Some Specific Probability Distributions** 
  - B.4.1 The Normal Distribution
  - B.4.2 The Chi-Squared, t, and F Distributions
  - B.4.3 Distributions With Large Degrees of Freedom
  - B.4.4 Size Distributions: The Lognormal Distribution
  - **B.4.5 The Gamma and Exponential Distributions**
  - **B.4.6** The Beta Distribution
  - **B.4.7** The Logistic Distribution
  - **B.4.8** The Wishart Distribution
  - **B.4.9 Discrete Random Variables**
- B.5 The Distribution of a Function of a Random Variable
- B.6 Representations of a Probability Distribution
- **B.7 Joint Distributions** 
  - **B.7.1 Marginal Distributions**
  - B.7.2 Expectations in a Joint Distribution
  - **B.7.3** Covariance and Correlation
  - B.7.4 Distribution of a Function of Bivariate Random Variables
- B.8 Conditioning in a Bivariate Distribution
  - B.8.1 Regression: The Conditional Mean
  - **B.8.2** Conditional Variance
  - B.8.3 Relationships Among Marginal and Conditional Moments
  - B.8.4 The Analysis of Variance
- **B.9 The Bivariate Normal Distribution**
- **B.10 Multivariate Distributions** 
  - B.10.1 Moments
  - B.10.2 Sets of Linear Functions
  - **B.10.3** Nonlinear Functions
- **B.11** The Multivariate Normal Distribution
  - **B.11.1 Marginal and Conditional Normal Distributions**
  - B.11.2 The Classical Normal Linear Regression Model
  - B.11.3 Linear Functions of a Normal Vector
  - B.11.4 Quadratic Forms in a Standard Normal Vector
  - B.11.5 The F Distribution
  - B.11.6 A Full Rank Quadratic Form
  - B.11.7 Independence of a Linear and a Quadratic Form

#### **APPENDIX C Estimation and Inference**

- C.1 Introduction
- C.2 Samples and Random Sampling
- C.3 Descriptive Statistics
- C.4 Statistics as Estimators Sampling Distributions
- C.5 Point Estimation of Parameters
  - C.5.1 Estimation in a Finite Sample
  - C.5.2 Efficient Unbiased Estimation
- C.6 Interval Estimation
- C.7 Hypothesis Testing
  - C.7.1 Classical Testing Procedures
  - C.7.2 Tests Based on Confidence Intervals
  - C.7.3 Specification Tests



#### APPENDIX D Large-Sample Distribution Theory

- **D.1 Introduction**
- D.2 Large-Sample Distribution Theory
  - D.2.1 Convergence in Probability
  - D.2.2 Other Forms of Convergence and Laws of Large Numbers
  - D.2.3 Convergence of Functions
  - D.2.4 Convergence to a Random Variable
  - D.2.5 Convergence in Distribution: Limiting Distributions
  - D.2.6 Central Limit Theorems
  - D.2.7 The Delta Method
- **D.3 Asymptotic Distributions** 
  - D.3.1 Asymptotic Distribution of a Nonlinear Function
  - D.3.2 Asymptotic Expectations
- D.4 Sequences and the Order of a Sequence

#### **APPENDIX E Computation and Optimization**

- E.1 Introduction
- **E.2 Computation in Econometrics** 
  - E.2.1 Computing Integrals
  - E.2.2 The Standard Normal Cumulative Distribution Function
  - E.2.3 The Gamma and Related Functions
  - E.2.4 Approximating Integrals by Quadrature
- E.3 Optimization
  - E.3.1 Algorithms
  - E.3.2 Computing Derivatives
  - E.3.3 Gradient Methods
  - E.3.4 Aspects of Maximum Likelihood Estimation
  - E.3.5 Optimization with Constraints
  - E.3.6 Some Practical Considerations
  - E.3.7 The EM Algorithm
- **E.4 Examples** 
  - E.4.1 Function of One Parameter
  - E.4.2 Function of Two Parameters: The Gamma Distribution
  - E.4.3 A Concentrated Log-Likelihood Function

#### **APPENDIX F Data Sets Used in Applications**

#### **APPENDIX G Statistical Tables**

#### References

**Combined Author and Subject Index** 



#### **EXAMPLES AND APPLICATIONS**

#### **CHAPTER 1 Econometrics**

Example 1.1 Behavioral Models and the Nobel Laureates

Example 1.2 Keynes's Consumption Function

#### CHAPTER 2 The Classical Multiple Linear Regression Model

Example 2.1 Keynes's Consumption Function

Example 2.2 Earnings and Education

Example 2.3 The U.S. Gasoline Market

Example 2.4 The Translog Model

Example 2.5 Short Rank

Example 2.6 An Inestimable Model

Example 2.7 Nonzero Conditional Mean of the Disturbances

#### **CHAPTER 3 Least Squares**

**Example 3.1 Partial Correlations** 

Example 3.2 Fit of a Consumption Function

Example 3.3 Analysis of Variance for an Investment Equation

**Example 3.4 Art Appreciation** 

#### CHAPTER 4 Statistical Properties of the Least Squares Estimator

Example 4.1 The Sampling Distribution of a Least Squares Estimator

Example 4.2 Omitted Variable

Example 4.3 Sampling Variance in the Two-Variable Regression Model

Example 4.4 Nonlinear Functions of Parameters: The Delta Method

Example 4.5 Least Squares vs. Least Absolute Deviations - A Monte Carlo Study

Example 4.6 MLE with Normally Distributed Disturbances

Example 4.7 The Gamma Regression Model

Example 4.8 Confidence Interval for the Income Elasticity of Demand for Gasoline

Example 4.9 Confidence Interval Based on the Asymptotic Distribution

Example 4.10 Pricing Art

Example 4.11 Mülticollinearity in the Longley Data

**Example 4.12 Predicting Movie Success** 

#### CHAPTER 5 Inference and Prediction

Example 5.1 Art Appreciation

Example 5.2 Earnings Equation

**Example 5.3 Restricted Investment Equation** 

**Example 5.4 Production Function** 

Example 5.5 F Test for the Earnings Equation

Example 5.6 A Long Run Marginal Propensity to Consume

Example 5.7 J Test for a Consumption Function

Example 5.8 Size of a RESET Test

Example 5.9 Bayesian Averaging of Classical Estimates

#### **CHAPTER 6 Functional Form and Structural Change**

Example 6.1 Dummy Variable in an Earnings Equation

Example 6.2 Value of a Signature

Example 6.3 Genre Effects on Movie Box Office Receipts

Example 6.4 Analysis of Covariance

Example 6.5 A Natural Experiment: The Mariel Boatlift

Example 6.6 Functional Form for a Nonlinear Cost Function

**Example 6.7 Intrinsically Linear Regression** 

**Example 6.8 CES Production Function** 





#### Example 6.9 Structural Break in the Gasoline Market

Example 6.10 The World Health Report 124

#### CHAPTER 7 Nonlinear, Semiparametric and Nonparametric Regression Models

- **Example 7.1 CES Production Function**
- Example 7.2 Identification in a Translog Demand System
- Example 7.3 First Order Conditions for a Nonlinear Model
- Example 7.4 Analysis of a Nonlinear Consumption Function
- Example 7.5 The Box-Cox Transformation
- Example 7.6 Interaction Effects in a Loglinear Model for Income
- Example 7.7 Linearized Regression
- **Example 7.8 Nonlinear Least Squares**
- Example 7.9 LAD Estimation of a Cobb-Douglas Production Function
- Example 7.10 Income Elasticity of Credit Card Expenditure
- Example 7.11 Partially Linear Translog Cost Function
- Example 7.12 A Nonparametric Average Cost Function

#### **CHAPTER 8 Endogeneity and Instrumental Variable Estimation**

- Example 8.1 Models with Endogenous Right Hand Side Variables
- Example 8.2 Instrumental Variable Analysis
- Example 8.3 Streams as Instruments
- Example 8.4 Instrumental Variable in Regression
- Example 8.5 Instrumental Variable Estimation of a Labor Supply Equation
- Example 8.6 (Continued) Labor Supply Model
- Example 8.7 Hausman Test for a Consumption Function
- Example 8.8 Overidentification of the Labor Supply Equation
- Example 8.9 Income and Education in a Study of Twins
- Example 8.10 Instrumental Variables Estimation of the Consumption Function
- Example 8.11 Does Television Cause Autism?
- Example 8.12 Is Season of Birth a Valid Instrument?

#### **CHAPTER 9 The Generalized Regression Model and Heteroscedasticity**

- Example 9.1 Heteroscedastic Regression
- Example 9.2 TheWhite Estimator
- Example 9.3 Testing for Heteroscedasticity
- Example 9.4 Multiplicative Heteroscedasticity
- Example 9.5 Groupwise Heteroscedasticity

#### **CHAPTER 10 Systems of Regression Equations**

- Example 10.1 A Regional Production Model for Public Capital
- Example 10.2 Stone's Expenditure System
- Example 10.3 A Cost Function for U.S. Manufacturing
- Example 10.4 Structure and Reduced Form in a Small Macroeconomic Model
- Example 10.5 Identification
- Example 10.6 Klein's Model I





#### **CHAPTER 11 Models for Panel Data**

- Example 11.1 Wage Equation
- Example 11.2 Repeat Sales of Monet Paintings
- Example 11.3 Robust Estimation of the Wage Equation
- Example 11.4 Analysis of Covariande and the World Health Organization Data
- Example 11.5 Fixed Effects Wage Equation
- **Example 11.6 Testing for Random Effects**
- Example 11.7 Estimates of the Random Effects Model
- Example 11.8 Hausman Test for Fixed versus Random Effects
- Example 11.9 Variable Addition Test for Fixed versus Random Effects
- Example 11.10 Hospital Costs
- Example 11.11 Robust Standard Errors for Fixed and Random Effects Estimators
- Example 11.12 Spatial Autocorrelation in Real Estate Sales
- Example 11.13 Spatial Lags in Health Expenditures
- Example 11.14 The Returns to Schooling
- Example 11.15 Dynamic Labor Supply Equation
- Example 11.16 Health Care Utilization
- Example 11.17 Exponential Model with Fixed Effects
- Example 11.18 Demand for Electricity and Gas
- Example 11.19 Random Coefficients Model
- Example 11.20 Fannie Mae's Pass Through
- Example 11.21 Dynamic Panel Data Models
- Example 11.22 A Mixed Fixed Growth Model for Developing Countries

#### **CHAPTER 12 Estimation Frameworks in Econometrics**

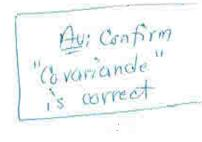
- Example 12.1 The Linear Regression Model
- Example 12.2 The Stochastic Frontier Model
- Example 12.3 Joint Modeling of a Pair of Event Counts
- Example 12.4 Semiparametric Estimator for Binary Choice Models
- Example 12.5 A Model of Vacation Expenditures

#### CHAPTER 13 Minimum Distance Estimation and the Generalized Method of Moments

- Example 13.1 Euler Equations and Life Cycle Consumption
- Example 13.2 Method of Moments Estimator for  $N[\mu, \sigma^2]$
- Example 13.3 Inverse Gaussian (Wald) Distribution
- Example 13.4 Mixtures of Normal Distributions
- Example 13.5 Gamma Distribution
- Example 13.6 Minimum Distance Estimation of a Hospital Cost Function
- Example 13.7 GMM Estimation of a Nonlinear Regression Model
- Example 13.8 Empirical Moment Equation for Instrumental Variables
- **Example 13.9 Overidentifying Restrictions**
- Example 13.10 GMM Estimation of a Dynamic Panel Data Model of Local Government
- Expenditures

#### **CHAPTER 14 Maximum Likelihood Estimation**

- Example 14.1 Identification of Parameters
- Example 14.2 Log-Likelihood Function and Likelihood Equations for the Normal Distribution
- Example 14.3 Information Matrix for the Normal Distribution
- Example 14.4 Variance Estimators for an MLE
- Example 14.5 Two-Step ML Estimation
- Example 14.6 Multiplicative Heteroscedasticity
- Example 14.7 Autocorrelation in a Money Demand Equation
- Example 14.8 ML Estimates of a Seemingly Unrelated Regressions Model
- Example 14.9 Identification in a Loglinear Regression Model
- Example 14.10 Geometric Model for Doctor Visits
- Example 14.11 Maximum Likelihood and FGLS Estimates of a Wage Equation





Example 14.12 Statewide Productivity

Example 14.13 Random Effects Geometric Regression Model

Example 14.14 Fixed and Random Effects Geometric Regression

Example 14.15 Latent Class Model for Grade Point Averages

Example 14.16 Latent Class Regression Model for Grade Point Averages

Example 14.17 Latent Class Model for Health Care Utilization 566

#### **CHAPTER 15 Simulation-Based Estimation and Inference**

Example 15.1 Inferring the Sampling Distribution of the Least Squares Estimator

Example 15.2 Bootstrapping the Variance of the LAD Estimator

Example 15.3 Least Simulated Sum of Squares

Example 15.4 Long Run Elasticities

Example 15.5 Bootstrapping the Variance of the Median

Example 15.6 Bootstrapping Standard Errors and Confidence Intervals in a Panel

Example 15.7 Monte Carlo Study of the Mean Versus the Median

Section 15.5.1 A Monte Carlo Study: Behavior of a Test Statistic

Section 15.5.2 A Monte Carlo Study: The Incidental Parameters Problem

Example 15.8 Fractional Moments of the Truncated Normal Distribution

Example 15.9 Estimating the Lognormal Mean

Example 15.10 Poisson Regression Model with Random Effects

Example 15.11 Maximum Simulated Likelihood Estimation of the Random Effects Linear Regression Model

Example 15.12 Random Parameters Wage Equation

Example 15.13 Least Simulated Sum of Squares Estimates of a Production Function Model

Example 15.14 Hierarchical Linear Model of Home Prices

Example 15.15 Individual State Estimates of Private Capital Coefficient

Example 15.16 Mixed Linear Model for Wages

Example 15.17 Maximum Simulated Likelihood Estimation of a Binary Choice Model

#### **CHAPTER 16 Bayesian Estimation and Inference**

Example 16.1 Bayesian Estimation of a Probability

Example 16.2 Estimation with a Conjugate Prior

Example 16.3 Bayesian Estimate of the Marginal Propensity to Consume

Example 16.4 Posterior Odds for the Classical Regression Model

Example 16.5 Gibbs Sampling from the Normal Distribution

Example 16.6 Gibbs Sampler for a Probit Model

#### **CHAPTER 17 Discrete Choice**

Example 17.1 Labor Force Participation Model

Example 17.2 Structural Equations for a Probit Model

Example 17.3 Probability Models

Example 17.4 Average Partial Effects

Example 17.5 Interaction Effect

Example 17.6 Prediction with a Probit Model

Example 17.7 Testing for Structural Break in a Logit Model

Example 17.8 Labor Supply Model

Example 17.9 Credit Scoring

Example 17.10 Specification Tests in a Labor Force Participation Model

Example 17.11 Binary Choice Models for Panel Data

Example 17.12 Fixed Effects Logit Models: Magazine Prices Revisited


Example 17.13 Panel Data Random Effects Estimators

Example 17.14 An Intertemporal Labor Force Participation Equation

Example 17.15 Semiparametric Models of Heterogeneity

Example 17.16 Parameter Heterogeneity in a Binary Choice Model 808

Example 17.17 Nonresponse in the GSOEP Sample





Example 17.18 Tetrachoric Correlation

Example 17.19 Bivariate Probit Model for Health Care Utilization

Example 17.20 Bivariate Random Effects Model for Doctor and Hospital Visits

Example 17.21 Gender Economics Courses at Liberal Arts Colleges

Example 17.22 Cardholder Status and Default Behavior

Example 17.23 A Multivariate Probit Model for Product Innovations

#### **CHAPTER 18 Discrete Choices and Event Counts**

Example 18.1 Hollingshead Scale of Occupations

Section 18.2.9 Conditional Logit Model for Travel Mode Choice

**Example 18.2 Movie Ratings** 

**Example 18.3 Rating Assignments** 

Example 18.4 Brant Test for an Ordered Probit Model of Health Satisfaction

Example 18.5 Calculus and Intermediate Economics Courses

Example 18.6 Health Satisfaction 838

Example 18.7 Count Data Models for Doctor Visits

**Example 18.8 Major Derogatory Reports** 

**Example 18.9 Extramarital Affairs** 

Example 18.10 Panel Data Models for Doctor Visits

Example 18.11 Zero Inflation Model for Major Derogatory Reports

Example 18.12 Hurdle Model for Doctor Visits

#### CHAPTER 19 Limited Dependent Variables Truncation, Censoring and Sample Selection

**Example 19.1 Truncated Uniform Distribution** 

Example 19.2 A Truncated Lognormal Income Distribution

Example 19.3 Stochastic Cost Frontier for Swiss Railroads

Example 19.4 Censored Random Variable

Example 19.5 Estimated Tobit Equations for Hours Worked

Example 19.6 Two Part Model for Extramarital Affairs

Example 19.7 Multiplicative Heteroscedasticity in the Tobit Model

Example 19.8 Survival Models for Strike Duration

**Example 19.9 Incidental Truncation** 

Example 19.10 A Model of Labor Supply

Example 19.11 Female Labor Supply

Example 19.12 A Mover-Stayer Model for Migration

Example 19.13 Doctor Visits and Insurance

Example 19.14 German Labor Market Interventions

**Example 19.15 Treatment Effects on Earnings** 

#### **CHAPTER 20 Serial Correlation**

**Example 20.1 Money Demand Equation** 

Example 20.2 Autocorrelation Induced by Misspecification of the Model

Example 20.3 Negative Autocorrelation in the Phillips Curve

Example 20.4 Autocorrelation Consistent Covariance Estimation

Example 20.5 Panel Data Models with Autocorrelation

**Example 20.6 Test for Common Factors** 

Example 20.7 Stochastic Volatility

Example 20.8 GARCH Model for Exchange Rate Volatility

#### CHAPTER 21 Models with Lagged Variables

Example 21.1 A Structural Model of the Demand for Gasoline

Example 21.2 Expectations-Augmented Phillips Curve

Example 21.3 Price and Income Elasticities of Demand for Gasoline

Example 21.4 A Rational Lag Model

Example 21.5 An Error Correction Model for Consumption



Example 21.6 Granger Causality
Section 21.6.8 Policy Analysis with a VAR
Example 21.7 VAR for Municipal Expenditures

#### **CHAPTER 22 Time-Series Models**

Example 22.1 ACF and PACF for a Series of Bond Yields

#### **CHAPTER 23 Nonstationary Data**

Example 22.1 A Nonstationary Series

Example 22.2 Tests for Unit Roots

Example 22.3 Augmented Dickey-Fuller Test for a Unit Root in GDP

Section 22.3.5 German Money Demand

Example 22.4 Is There a Unit Root in GDP?

Example 22.5 Cointegration in Consumption and Output

Example 22.6 Several Cointegrated Series

Example 22.7 Multiple Cointegrating Vectors

Example 22.8 (Continued) Cointegration in Consumption and Output

#### **APPENDIX C Estimation and Inference**

Example C.1 Descriptive Statistics for a Random Sample

Example C.2 Kernel Density Estimator for the Income Data

Example C.3 Sampling Distribution of a Sample Mean

Example C.4 Sampling Distribution of the Sample Minimum

Example C.5 Mean Squared Error of the Sample Variance

Example C.6 Likelihood Functions for Exponential and Normal Distributions

Example C.7 Variance Bound for the Poisson Distribution

Example C.8 Confidence Intervals for the Normal Mean

Example C.9 Estimated Confidence Intervals for a Normal Mean and Variance

Example C.10 Testing a Hypothesis About a Mean

Example C.11 Consistent Test About a Mean

Example C.12 Testing a Hypothesis About a Mean with a Confidence Interval

Example C.13 One-Sided Test About a Mean

#### **APPENDIX D Large-Sample Distribution Theory**

Example D.1 Mean Square Convergence of the Sample Minimum in

**Exponential Sampling** 

Example D.2 Estimating a Function of the Mean

Example D.3 Probability Limit of a Function of x and  $s_2$ 

Example D.4 Limiting Distribution of tn-1

Example D.5 The F Distribution

Example D.6 The Lindeberg-Levy Central Limit Theorem

Example D.7 Asymptotic Distribution of the Mean of an Exponential Sample

Example D.8 Asymptotic Inefficiency of the Median in Normal Sampling

Example D.9 Asymptotic Distribution of a Function of Two Estimators

Example D.10 Asymptotic Moments of the Sample Variance

#### APPENDIX E Computation and Optimization

Section E4.1 Function of One Parameter

Section E4.2 Function of Two Parameters: The Gamma Distribution

Section E4.3 A Concentrated Log-Likelihood Function

